



DUAL FILTER OW & MULTIBASKET OW

OAIRPEL®

DUAL FILTER
20 MM (3/4")-200 MM (8")
MULTI BASKET FILTER
150 MM (6")



DUAL FILTER OW 20 mm (3/4")-200 mm (8")

For applications where the requirement is for continuous flow with minimum loss of pressure, the dual filter OW provides quality of design and performance.

The filter is of cast construction and incorporates two chambers each containing a high quality stainless steel basket. Flow is diverted from one basket to the other without interruption by turning the handle, which rotates dual cylindrical cocks, delivering the flow to the appropriate chamber.

MAIN FEATURES

- Simple changeover operation requires infrequent maintenance.
- Compact design.
- Large filtration areas giving low-pressure drops.
- Working pressures up to 50 bar (A300 Series).
- Quick release filter covers and knobs for easy maintenance.
- No contamination between filtered and unfiltered liquids.
- · Wide range of materials, sizes and accessories.
- · Filtration down to 10 microns.
- Handle covers chamber in use preventing accidental opening of pressurised chamber.
- Differential pressure indicators as optional extras.

DUAL FILTER MULTIBASKET OW 150 mm (6")

The Dual Filter Multibasket design compliments the existing OW range by offering a high level of filtration within a small, compact physical size where space, weight and high free filtration area are key to the operator.

The filter is of cast construction and is supplied with four quality stainless steel cylindrical baskets which are fitted into the filter in a 2 (left) + 2 (right) arrangement. Just as the standard dual filter range, the construction lends itself to non-interrupted liquid flow during basket removal for cleaning.

MAIN FEATURES

- High quality stainless steel baskets with large filtration areas resulting in low pressure drops
- · Compact design for space saving
- Working pressures up to 22 bar
- Quick release filter covers and knobs for easy basket removal
- · Simple changeover for uninterrupted operation

OPTIONS

- Range of extras allowing filter to be customised
- Available in cast iron, cast steel, gunmetal (bronze) or stainless steel as standard
- Differential pressure indicators are available
- Equilisation Pressure Line as standard

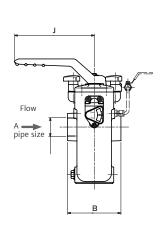
THREADED BSP OR NPT (SIZES IN MM)

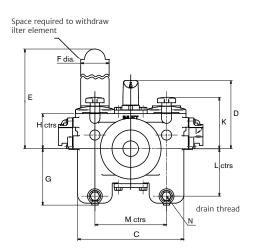
| A PIPE SIZE | В | С | D | E | F | G | н | J | К | L | M | N | ELEMENT AREA | WEIGHT (CAST IRON) |
|----------------|-----|-----|-----|-----|----|-----|----|-----|-----|-----|-----|---------------|---------------------|--------------------------|
| 20 (3/4") | 120 | 282 | 149 | 220 | 73 | 105 | 64 | 205 | 103 | 86 | 170 | 1/2 '' BSP | 184 CM ² | 13 KG |
| 25 (1") | 120 | 282 | 149 | 220 | 73 | 105 | 64 | 205 | 103 | 86 | 170 | 1/2 " BSP | 184 CM ² | 13 KG |
| 32 (11/4") | 137 | 295 | 175 | 306 | 73 | 145 | 90 | 205 | 132 | 122 | 184 | 1/2 '' BSP | 268 CM ² | 19 KG |
| 40 (11/2") | 137 | 295 | 175 | 306 | 73 | 145 | 90 | 205 | 132 | 122 | 184 | 1/2 " BSP | 268 CM ² | 19 KG |

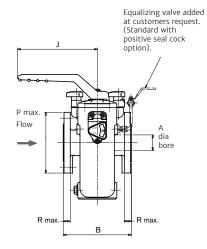
FLANGED DRILLED BS10, BS4504, ANSI, DIN OR JIS (SIZES IN MM)

| A DIA. BORE | В | С | D | E | F | G | н | J | К | L | M | N | Р | R | ELEMENT AREA | WEIGHT (CAST IRON) |
|-------------------|-----|------|-----|------|-----|-----|-----|-----|-----|-----|-----|----------|---------|----|-----------------|--------------------------|
| 25 (1") | 152 | 282 | 149 | 220 | 73 | 105 | 64 | 205 | 103 | 86 | 170 | 1/2" BSP | 124 | 16 | 184 CM2 | 16 KG |
| 40 (1½") | 175 | 295 | 175 | 306 | 73 | 145 | 90 | 205 | 132 | 122 | 184 | ½" BSP | 156 | 18 | 268 CM2 | 23 KG |
| 50 (2") | 210 | 425 | 212 | 351 | 112 | 156 | 112 | 219 | 165 | 131 | 280 | 1/2" BSP | 165 | 20 | 484 CM2 | 52 KG |
| 65 (2½") | 230 | 425 | 212 | 351 | 112 | 156 | 112 | 219 | 165 | 131 | 280 | ½" BSP | 191 | 20 | 484 CM2 | 53 KG |
| 80 (3") | 267 | 490 | 256 | 451 | 132 | 210 | 140 | 250 | 198 | 186 | 330 | 1/2" BSP | 210 | 22 | 718 CM2 | 85 KG |
| 100 (4") | 318 | 540 | 294 | 575 | 132 | 265 | 175 | 250 | 233 | 241 | 380 | 1/2" BSP | 230/254 | 24 | 964 CM2 | 125 KG |
| 150 (6") * | 380 | 760 | 398 | 868 | 160 | 410 | 275 | 380 | _ | 359 | 530 | ½" BSP | 318 | 25 | 2065 CM2 | 250 KG |
| 200 (8") | 570 | 1020 | 550 | 1210 | 248 | 520 | 390 | 500 | _ | 472 | 700 | 1/2" BSP | 381 | 30 | 3980 CM2 | 730 KG |

^{*} Also available as a Multibasket Filter.

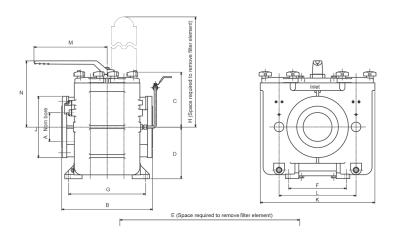


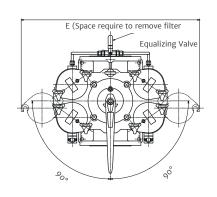




FLANGED DRILLED BS10, BS4504, ANSI, DIN OR JIS (SIZES IN

| A DIA. BORE | В | С | D | E | F | G | н | J | K | L | M | I NI | | BASKET AREA PER CHAMBER |
|----------------|-----|-----|-------|-------|-----|-----|-----|-----|-----|-----|-----|-------|--------|----------------------------|
| 150 (6") | 472 | 286 | 268.5 | 937.5 | 300 | 400 | 575 | 320 | 596 | 400 | 380 | 344.5 | 250 kg | 2065 cm ² |





SPECIFICATIONS

| | OW/O (OIL DUTY ONLY) OW/WB | | OW/S (OIL DUTY ONLY) | OW/S/WB | | | | |
|--------------------------|---|----------------------------------|--------------------------------|--|--|--|--|--|
| Body & cover material | Cast Iron EN1561/EN-JL 1030 | Cast Iron EN1561/EN-JL 1030 | Cast Steel EN10213-2/1.0625 | Cast Steel EN10213-2/1.0625 | | | | |
| Sleeve | - Gunmetal (Bronze) BS1400 Grade LG4C | | _ | Gunmetal (Bronze) BS1400 Grade LG4C | | | | |
| Change over cocks | nge over cocks SG Iron EN1563 EN-JS1020 Gunmetal (Bronze) BS1400 Grade LG40 | | SG Iron EN1563 EN-JS1020 | Gunmetal (Bronze) BS1400 Grade LG4C | | | | |
| Internal machine nart | | Stainless Steel BS970 303 S31 | Mild Steel BS970 220 M07 | Stainless Steel BS970 303 S31 | | | | |
| Baskets | Stainless Steel BS1449 316 | | | | | | | |
| Drain plugs | Brass | Brass | Stainless steel | Brass | | | | |
| Vent | Steel | Brass | Steel | Brass | | | | |
| Seals | Viton® (-20°C to +2 | 200°C) | | | | | | |
| Maximum working pressure | 17 bar at 50°C | | 22 bar at 50°C | | | | | |
| Maximum working | 260°C | 150°C | 260°C | 150°C | | | | |
| temperature | All maximum working temperatures remain dependant on seal selection | | | | | | | |
| Body colour | Red | Blue | Silver | Silver | | | | |

| | ow/c | ow/gm | ow/ss | OW/S & SS A300 SERIES | | | | |
|--------------------------|---|-------------------|-------------------------|---|--|--|--|--|
| | Cast Iron | Gunmetal (Bronze) | Stainless Steel | Cast Steel EN10213-2/0.625 (S) | | | | |
| Body & cover material | EN1561/EN-JL 1030 | BS1400 Grade LG4C | BS1504 Grade 316 C16 | Stainless Steel BS1504 Grade 316 C16 (SS) | | | | |
| Sleeve | ve – | | | | | | | |
| | Stainless Steel | Gunmetal (Bronze) | Stainless Steel | SG Iron EN1563 EN-JS1020 (S) | | | | |
| Change over cocks | BS1504 Grade 316 C16 | BS1400 Grade LG4C | BS1504 Grade 316 C16 | Stainless Steel BS1504 Grade 316 C16 (SS) | | | | |
| | Stainless Steel | Phosphor Bronze | Stainless Steel | Mild Steel BS970 220 M07 (S) | | | | |
| Internal machine part | BS970 303 S31 | BS1400 Grade PBI | BS970 303 S31 | Stainless Steel BS970 303 S31 (SS) | | | | |
| Baskets | Stainless Steel BS14 | 49 316 | | | | | | |
| Drain plugs | Stainless Steel | Phosphor Bronze | Stainless Steel | Stainless Steel | | | | |
| Vent | Steel | Brass | Stainless steel | Stainless Steel | | | | |
| Seals | Viton® (-20°C to +2 | 200°C) | | | | | | |
| Maximum working pressure | 17 bar at 50°C | 17 bar at 50°C *) | 22 bar at 50°C | 50 bar at 50°C (S) 48 bar at 50°C (SS) | | | | |
| Maximum working | 50°C | 260°C | 260°C | 260°C | | | | |
| temperature | All maximum working temperatures remain dependant on seal selection | | | | | | | |
| Body colour | Red | Natural | Natural | Silver (S) / Natural (SS) | | | | |

Please Note

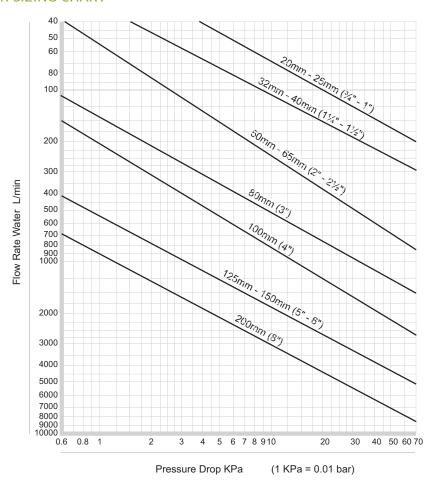
- 1 These specifications refer to standard products. Other materials for body (e.g, monel, hastelloy) and seals (e.g. Nitrile, EP, PTFE) are available, please ask.
- $2 \quad \text{Working pressure is stated at } 50^{\circ}\text{C}. \ \text{To verify suitability of this equipment above this temperature or below } 0^{\circ}\text{C}, \ \text{please contact us for more information}.$
- 3 Whilst alternative seal materials e.g. Nitrile, EP, PTFE are available and can be used to offer a wide range of chemical compatibility and working temperatures up to 260°C, it is recommended that such applications are again discussed with us. Viton is a registered trademark of DuPont Performance Elastomers.

EQUIVALENT MATERIAL SPECIFICATIONS

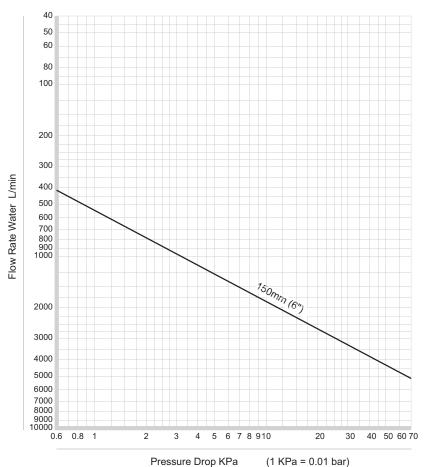
| | CAST IRON | CAST STEEL | GUNMETAL (BRONZE) | STAINLESS STEEL |
|-------------------|----------------------|---------------------|-------------------|-----------------|
| European Standard | BS EN1561/EN-JL 1030 | BS EN10213-2/1.0625 | BS 1400 GRD LG4C | BS 1504 316 C16 |
| American Standard | ASTM A48/76 Class 35 | ASTM A216 Grade WCB | _ | ASTM A351 CF8M |

^{4.} Special alloys on request

OW DUAL FILTER SIZING CHART



OW DUAL MULTIBASKET SIZING CHART



OPTIONAL EXTRAS WITH FILTERS

DIFFERENTIAL PRESSURE INDICATOR (D.P.I)

The Differential Pressure Indicator is designed to monitor basket conditions and provide visual warning that cleaning is required.

HEATING JACKET

For constant temperature processes to aid flow of viscous liquids.

100% SHUT OFF ON DUAL FILTER CHANGE OVER

This can be achieved by use of a special seal within the change over cock mechanism and eliminates leakage between chambers during cleaning.

AUTOMATIC AIR ELIMINATORS

To vent air from filter e.g. after element cleaning.

MAGNETIC INSERTS

Suspended from the cover to capture metallic particles. Magnets can be nylon coated if required.

PRESSURE EQUALISING VALVES (DUAL FILTER ONLY)

Are fitted to sizes 100, 125, 150 and 200mm as standard but can be fitted to other sizes on request.

ALTERNATIVE O-RING MATERIALS

To suit chemical or low/high temperature applications

CUSTOM-DESIGNED ELEMENTS & BASKETS

Made according to process needs

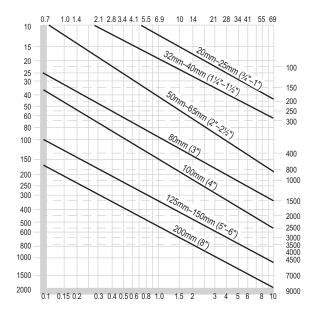




SIZING DATA DUAL FILTERS

A dual basket OW filter is required to filter particles the size of 80 microns from lubricating oil which has a viscosity of 230 centistokes at 40°C. The flowrate of oil is 150 litres/min at a pressure of 10 bar g. A clean basket pressure drop of no more than 41 kPa is acceptable.

- 1. Check temperature/pressure rating of filter and suitability for application, i.e. 40°C temperature at 10 bar g: Standard Cast Iron Filter suitable.
- Selection of Mesh: Protection to 80 microns or less would require a 200 mesh basket. (See Standard Basket Data).
- 3. Mark flowrate of 150 litres/min on chart to intersect diagonal "filter selection line" and read vertically to obtain pressure drop in kPa. 150 litres/min intersects 50mm (2") 65mm (2.1/2") filter and will have a pressure drop of 5.5 kPa.
- 4. Apply correction factor for oil at 230 centistokes with 200 mesh lined basket:Pressure drop = 5.5 kPa x 3.75 = 20.6 kPa. (This falls within acceptable pressure at 41 KPa).
- 5. Selection for application would be 50 mm (2") or 65mm (2½") cast iron OW filter with a 200 mesh lined basket.



OW BASKET IDENTIFICATION

Code numbers are used to identify the basket as shown on the end plate. Typical example:

| E-GA | 2 | s | 80 | |
|------------------------|-------|-----------|------|--|
| SIZE | MARK | MATERIAL | MESH | |
| A = 3/4"-1 | MK1-1 | S = ST.ST | | |
| B = 1 1/4 " - 1 1/2 " | MK2-2 | | | |
| C = 2"-21/2" | | | | |
| D = 3" | | | | |
| E = 4" | | | | |
| F = 6" (OW) | | | | |
| FT= 6" MULTI | | | | |
| FV = 6" (OV) | | | | |
| G = 8" (OV) | | | | |
| GA/GB = 8"/10" (OV) | | | | |

PRESSURE DROP CHART

The charts are for water flowing through a filter without an element. Use the following correction factors for the chosen filtration rating and for liquids of higher viscosity.

CORRECTION FACTORS FOR OW

Either – multiply the pressure drop for water shown in the chart by the following correction factors to obtain the actual pressure drop. (Water has a viscosity of 1 centistoke at 20°C) Or – divide the acceptable pressure drop by the necessary correction factor in the table below and then use the chart to determine the filter size and flow rate.

FILTRATION

| VISCOSITY CENTISTOKES | UNLINED PERFORATED BASKETS | 20 MESH (910μM) | 8ο MESH (19ομΜ) | 120 MESH (130μM) | 200 MESH (80μM) |
|--------------------------|----------------------------------|-----------------------|-----------------------|------------------------|-----------------------|
| 1 | 1 | 1 | 1.1 | 1.25 | 1.35 |
| 50 | 1.6 | 1.7 | 2.1 | 2.3 | 2.5 |
| 230 | 2.0 | 2.3 | 3.0 | 3.35 | 3.75 |
| 370 | 2.2 | 2.6 | 3.4 | 3.8 | 4.3 |

STANDARD BASKET DATA OW

Baskets are constructed from stainless steel perforated plate. Welding the appropriate grade of stainless steel mesh to the basket provides the relevant degree of filtration. Pleated elements giving filtration down to 10 microns are also available.

FILTRATION

| PERF. PLATE HOLES | DIAMETE | ROFH | OLE | MATERIAL | PERCENTAGE | |
|-------------------|---------|---------|------|----------|------------|--|
| PER SQUARE INCH | INCHES | S MM μM | | REF | CLEAR AREA | |
| 11 | 0.25 | 6.35 | 6350 | S11 | 54 | |
| 33 | 0.125 | 3.17 | 3170 | S33 | 39 | |
| 124 | 0.063 | 1.60 | 1600 | S124 | 38 | |

| SQUARE MESH | DIAMETE | R OF H | OLE | MATERIAL | PERCENTAGE | |
|-----------------------------|-----------|--------|-----|----------|------------|--|
| MESHES PER LIN- EAR INCH | INCHES MM | | μМ | REF | CLEAR AREA | |
| 20 | 0.036 | 0.91 | 910 | S20 | 53 | |
| 30 | 0.022 | 0.56 | 560 | S30 | 42 | |
| 40 | 0.015 | 0.38 | 380 | S40 | 40 | |
| 60 | 0.01 | 0.25 | 250 | S60 | 35 | |
| 80 | 0.0075 | 0.19 | 190 | S80 | 34 | |
| 120 | 0.005 | 0.13 | 130 | S120 | 32 | |
| 200 | 0.003 | 0.08 | 80 | S200 | 36 | |
| 300 | 0.002 | 0.05 | 50 | S300 | 32 | |







| SPEED | EXCELLENCE | PARTNERSHIP

OAIRPEL®

Hambridge Road Newbury, Berkshire, RG14 5TR, United Kingdom

P: +44 (0) 1635 263915 F: +44 (0) 1635 36006 E: airpel@celerosft.com

Celeros Flow Technology reserves the right to incorporate our latest design and material changes without notice or obligation. Design features, materials of construction, and dimensional data, as described in this bulletin, are provided for your information only and should not be relied upon unless confirmed in writing. Please contact your local sales representative for product availability in your region.

For more information, visit www.celerosft.com.

AP_128_03_OW_GB Version 01/2020 Issued 12/2020
COPYRIGHT © 2020